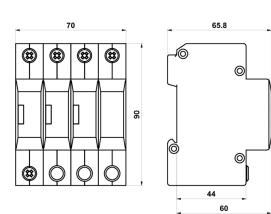


45





HSA-275/3+1 IT

- Surge arresters type T2 ensure the equipotential bonding and reduce switching, induced and residual overvoltage in single-phase and three-phase IT power supply systems.
- The products consist of varistors with big discharge ability with gas discharge tube, which ensures zero leakage current in the PE conductor.
- Installed at the boundaries of zones LPZ 1 LPZ 2 into subsiduary switchboards and control panels.
- S indication specifies a version with remote monitoring.

Туре		HSA-275/3+1 IT
Test class according to EN 61643-11:2012 (IEC 61643-11:2011)		T2
System		IT
Number of poles		4
Nominal line voltage	U _N	230 V
Maximum continuous operating voltage AC	Uc	275 V
Maximum discharge current (8/20) L/CP	I _{max}	50 kA
Nominal discharge current for class II test (8/20) L/CP	l _n	20 kA
Open circuit voltage of the combination wave generator	U _{oc}	6 kV
Total discharge current (8/20) L1+L2+L3+CP->PE	I _{Total}	50 kA
Voltage protection level at In (CP/PE)	Up	< 1.5 kV
Voltage protection level at I _n (L/CP)	Up	< 1.2 kV
Voltage protection level at U _{OC} (L/CP)	Up	< 0.8 kV
Temporary overvoltage test (TOV) for $t_T = 5 \text{ s} (L/CP)$	U _T	337 V
Temporary overvoltage test (TOV) for $t_T = 0.2 \text{ s}$ (L/PE)	UT	1 455 V
Response time (L/CP)	t _A	< 25 ns
Response time (CP/PE)	t _A	< 100 ns
Maximal back-up fuse		160 A gL/gG
Short-circuit current rating at maximum back-up fuse	I _{SCCR}	60 kA _{rms}
Lightning protection zone		LPZ 1-2, LPZ 2-3
Housing material		Polyamid PA6, UL94 V-0
Degree of protection		IP20
Operating temperature	θ	-40 ÷ 70 °C
Minimum cross-section of connected Cu conductors accord. to HD 60364-5-53:2022 (doesn't apply to "V" connection) for T2	S	2.5 mm ² (L, N) 6 mm ² (PE, PEN)
Clamp fastening range (solid conductor)		1.5 ÷ 25 mm ²
Clamp fastening range (stranded conductor)		1.5 ÷ 16 mm ²
Tightening moment		3 Nm
Installation		On DIN rail 35 mm
Modular width		4 TE
Operating position		Any



Туре		HSA-275/3+1 IT
Signalling at the device		Optic
Importance of local signaling		OK – clear target FAULT – red target
Remote signalling		No
Modular design		No
Lifetime		> 100 000 h
Designed according to standards		
Requirements and test methods for SPDs connected to low-voltage power systems		IEC 61643-11:2011
Safety of Flammability of Plastic Materials		UL 94
Application standards		
Protection against lightning		IEC 62305:2010
Selection and erection of electrical equipment - Switchgear and controlgear		HD 60364-5-53:2022
Selection and application principles for SPDs connected to low-voltage power systems		CLC/TS 61643-12:2009
Ordering, packaging and additional data		
Mass	m	380 g
Mass (including the packaging)	m	408 g
Packaging dimensions (H x W x D)		74 x 112 x 73 mm
Packaging value	V	0.61 dm ³
ETIM group		EG000021
ETIM class		EC000941
Customs tariff no.		85363010
EAN code		8590681169285
Art. number		27 604

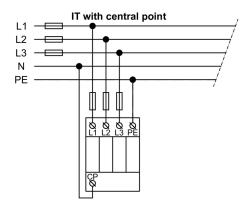


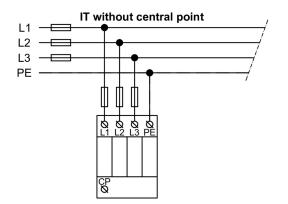
The link in the QR code leads to the online presentation of the HSA-275/3+1 IT. There, in addition to the always up-to-date data sheet, you will also find all diagrams and drawings, declarations of conformity, or 2D or 3D models and other necessary materials. For more information, visit www.hakel.com

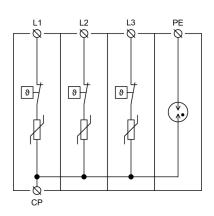




Application wiring diagram (installation)







Internal diagram